I.DOT

Fast. Precise. Traceable.

Non-contact Dispensers

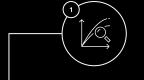




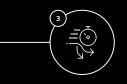
I.DOT

Latest technology in noncontact dispensing for fast and reproducible results every time.

The I.DOT is a liquid handler that anyone can use regardless of automation experience. The instrument transfers volumes as low as 8 nL with unrivaled precision and speed while dramatically reducing your laboratory's plastics and reagent consumption. Whether you are dispensing enzymes and beads for NGS or qPCR or adding cells, compounds, and buffers for Assay Development or High-throughput Screening, the I.DOT offers unrivaled precision and ease of use for efficient and reproducible sample preparation.







Reaction Miniaturization

With precise transfers down to 8 nL, DISPENDIX Liquid Handlers enable reaction miniaturization, allowing researchers to run up to 10x as many samples for the same cost to their lab.


Low dead volume

With a 1 µL dead volume, no other product enables researchers to transfer their compounds, reagents, and buffers in a more cost-effective and efficient way.

Speed & Flexibility

With the ability to dispense a reagent to 384 wells in seconds rather than minutes, DISPENDIX is changing the way researchers think about the automation of their genomics and drug discovery workflows.





Real-time Volume Verification.

The I.DOT is the only liquid handler with droplet detection and has the capability to detect when users run out of source liquid and verifies dispensing volume. I.DOT's DropDetection is a patented feature that detects and counts every droplet released during a single dispensing run. With integrated droplet detection, DISPENDIX provides researchers with an unparalleled degree of process safety. Imagine knowing for every transfer, the actual volume transferred with an 8 nL resolution.

The I.DOT provides users with flexibility in the types of source consumables and destination labware formats that can be used.



I.DOT

S Plates, Standard Destination

S.60, S.100, S.200 Well plates support

wide range of liquid classes

S.Wells contain 80 uL source volume

I.DOT DW

S Plates, DW Destination

Source Options:

S

S.60, S.100, S.200 Well plates support wide range of liquid classes

S.Wells contain 80 uL source volume

Destination Options:

DW

Supports skirted 96-well PCR plates, Deep-well plates, SBS standard plates, and custom plate formats

I.DOT L

L Plates, DW Destination

L New L.100 Well plates available

L.Wells contain 500 uL source volume making them more convenient for higher volume multi-well dispensers. (Use less source wells for the same workflow)

Standard

Supports 96 flat plates, 384 and 1536 well plates and custom plate formats

DW

Supports skirted 96-well PCR plates and Deep Well plates



Assaγ Studio streamlines γour workflow

I.DOT's software Assay Studio optimizes protocol creation, and users can easily import CSV files to create more complex protocols. It is automation-friendly and integrates with any third-party scheduler.

- Touch screen, user-friendly software
- Fast, intuitive, and CVS-friendly setup
- Multiwell and custom formats
- No programming or looping needed
- Improve processes and data quality



	S.60	S.100	S.200	L.100
Designed For	I.DOT, I.DOT DW	I.DOT, I.DOT DW	I.DOT, I.DOT DW	I.DOT L
Orfice Size	60 µm	100 µm	200 µm	100 µm
Suitable	Drug Discovery	General Purpose	Viscous Enzymes/ Genomics	General Purpose
Dead Volume	1 µl	1 µl	1 µl	1 µl
Fill Level	80 µl	80 µl	80 µl	500 µl

Dispensing Plates To Meet Your Low and High-throughput Needs.

I.DOT dispensing plates are compatible with a variety of liquids. The range includes aqueous solutions containing salts and reagents used for qPCR assays, DMSO up to 100%, Matrigel and many other liquids commonly used in labs. The dispensing plates can also handle solvents like methanol and acetonitrile. Additionally, liquids dispensing of living cells is one of the strengths of the I.DOT dispensing plates.

I.DOT dispensing plates are specifically designed to be used with our I.DOT non-contact dispensing systems.







©2021 BICO AB. All rights reserved. Duplication and/or reproduction of all or any portion of this document without the express written consent of BICO is strictly forbidden. Nothing contained herein shall constitute any warranty, express or implied, as to the performance of any products described herein. Any and all warranties applicable to any products are set forth in the applicable terms and conditions of sale accompanying the purchase of such product. BICO provides no warranty and hereby disclaims any and all warranties as to the use of ony third-party products or protocols described herein. The use of products described herein is subject to certain restrictions as set forth in the applicable terms and conditions of sale accompanying the purchase of such product. BICO may refer to the products or services offered by other companies by their brand name or company name solely for clarity and does not claim any rights to those third-party marks or names. BICO products may be covered by one or more patents. The use of products described herein is subject to BICO's terms and conditions of sale and such other terms that have been agreed to in writing between BICO and user. All products and services described herein are intended FOR RESEARCH USE ONLY and NOT FOR USE IN DIAGNOSTIC PROCEDURES.

The use of BICO products in practicing the methods set forth herein has not been validated by BICO, and such nonvalidated use is NOT COVERED BY BICO'S STANDARD WARRANTY, AND BICO HEREBY DISCLAIMS ANY AND ALL WARRANTIES FOR SUCH USE. Nothing in this document should be construed as altering, waiving or amending in any manner BICO's terms and conditions of sale for the instruments, consumables or software mentioned, including without limitation such terms and conditions relating to certain use restrictions, limited license, warranty and limitation of liability, and nothing in this document shall be deemed to be Documentation, as that term is set forth in such terms and conditions of sale. Nothing in this document shall be construed as any representation by BICO that it currently or will at any time in the future offer or in any way support any application set forth herein.

I.DOT

